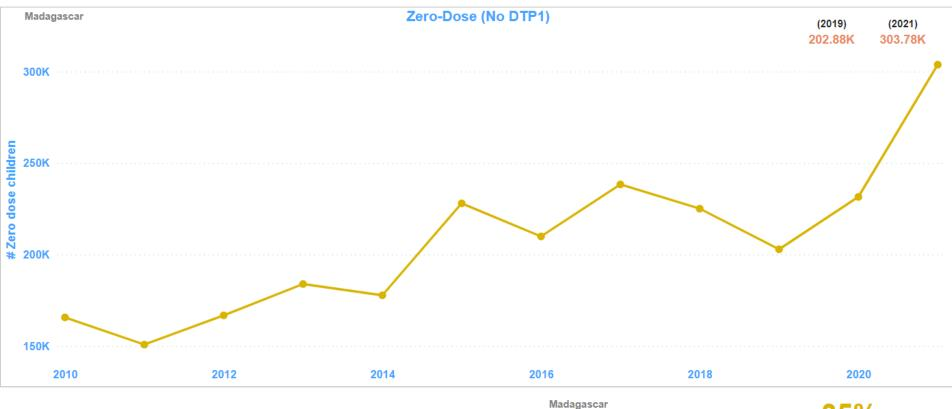
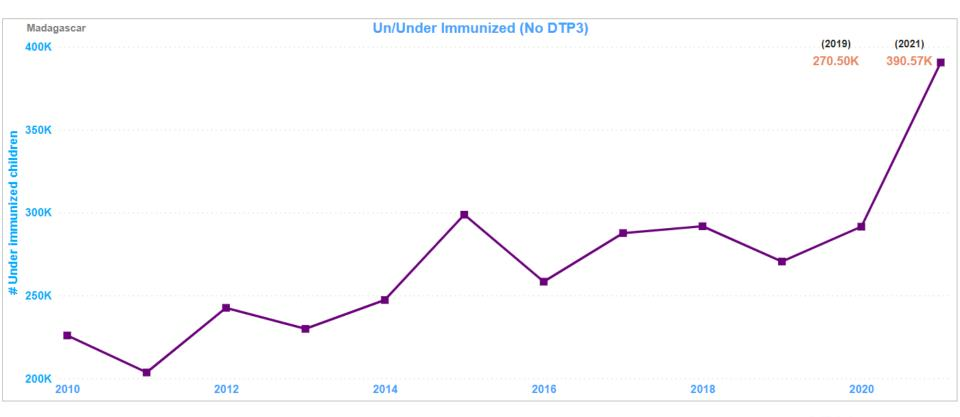


Zero Dose Children - Madagascar



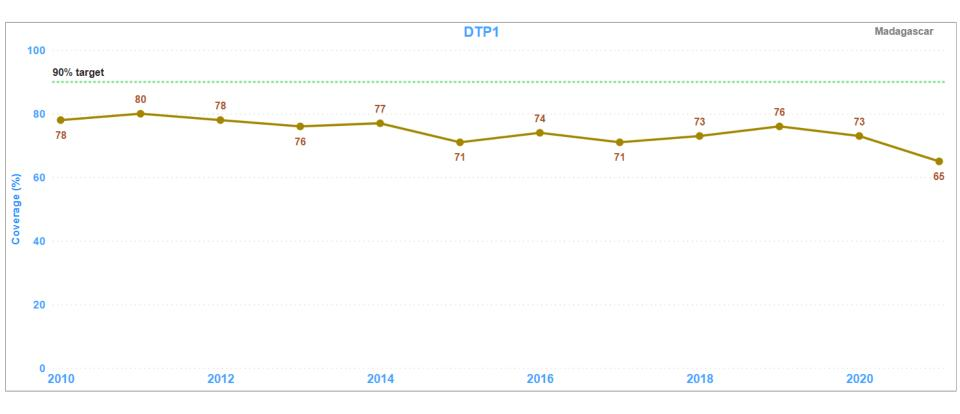
35%Zero Dose per Birth Cohort (2021)

Un/Under Immunized children - Madagascar

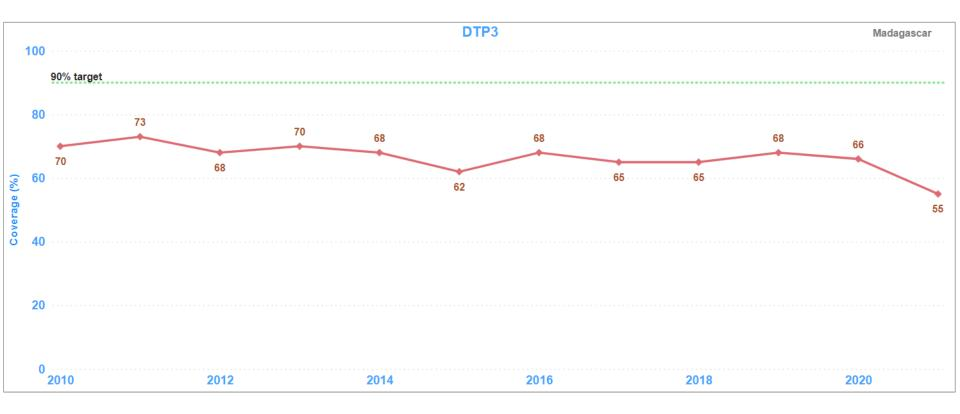


45%
Un/Under Immunized per Birth Cohort (2021)

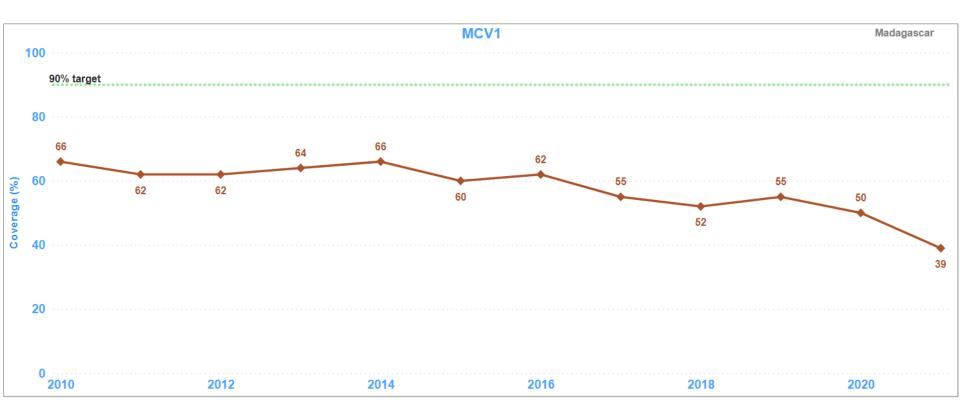
DTP1 Vaccination trend since 2010 - Madagascar



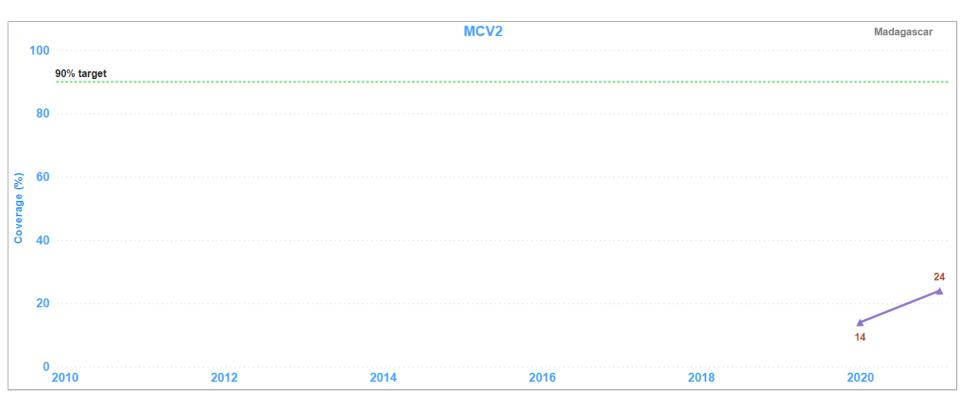
DTP3 Vaccination trend since 2010 - Madagascar



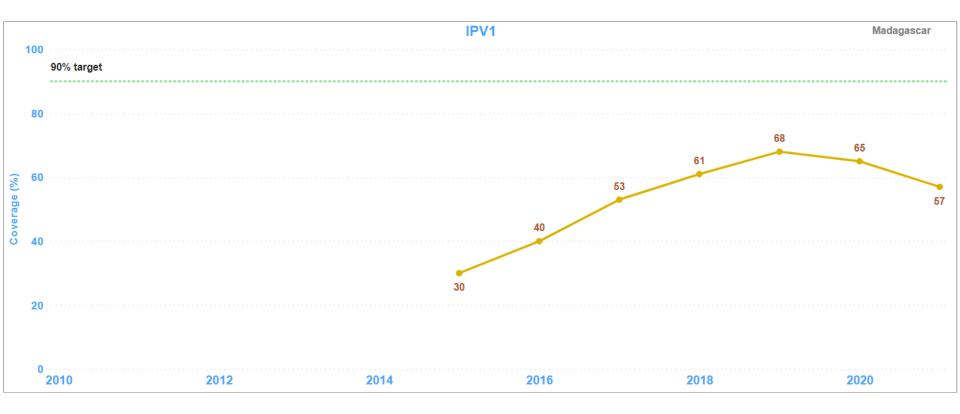
MCV1 Vaccination trend since 2010 - Madagascar



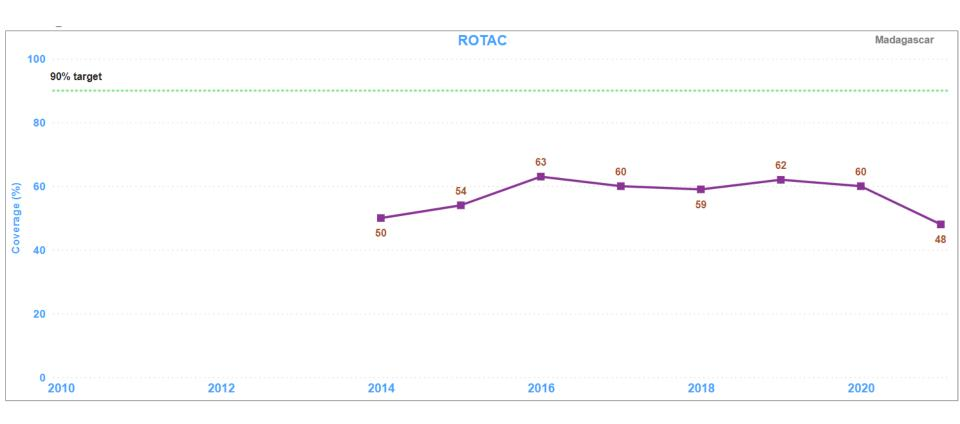
MCV2 Vaccination trend since 2010 - Madagascar



IPV1 Vaccination trend since 2010 - Madagascar



ROTAC Vaccination trend since 2010 - Madagascar



Other health indicators

Madagascar	
Total Number of Infant deaths (2020)	63,710
Infant Mortality Rate per 1,000 live births (2020)	108.57
Total Number of Neonatal deaths (2020)	18,059
Total Number of Under-five deaths (2020)	87,212
Nutrition (Stunting -Height for Age <-2 SD of WHO child Growth Standard Median) U5	40%
WASH at Health Facilities (Basic Service - Sanitation) (2021)	
WASH at Health Facilities (Basic Service - Water) (2021)	
Total Health Expenditure per GDP (2019)	3.7%
Percentage of total expenditure on routine immunization financed by government funds (2019)	20%

Data Source:

Health Expenditure - World Bank https://data.worldbank.org/indicator/SH.XPD.CHEX.GD.ZS

Mortality rate - UNICEF Data warehouse https://data.unicef.org/resources/

WASH - The WHO/UNICEF Joint Monitoring Programme (JMP) for WASH https://washdata.org/data/healthcare#!/

Nutrition - https://www.who.int/data/gho/data/indicators/indicator-details/GHO/gho-jme-country-children-aged-5-years-stunted-(-height-for-age--2-sd)

